



Table of Contents

1. Bank of Åland in Brief	3
2. Strategy and Market Position	7
3. Sustainability	13
4. Performance and Capital	21
5. Asset Quality	27
6. Liquidity and Funding	29
7. Appendix	32





Bank of Aland in Brief

Bank of Åland Plc

- Established in 1919 on the Åland Islands, listed since 1942 on NASDAQ OMX Helsinki
- A Finnish bank targeting high net worth and affluent individuals
- Operations on the Åland Islands, Finnish mainland and Sweden
- Top-ranked in customer loyalty
- A long-standing tradition of stability and low credit losses
- A3 rating with stable outlook from Moody's
- For the third year in a row, the Bank of Åland has been named Finland's best Private Banking actor in Kantar Prospera's Private Banking 2023 Finland survey

The Vision

- Create value for ambitious individuals and companies that appreciate relations:
 - Private Banking since 1982
 - IT services by Crosskey Banking Solutions since 2004
 - Premium Banking since 2004
 - Partnership Banking since 2016
- Delivering a large bank's range of services with a small bank's thoughtfulness and good sense
- Bank's customer surveys show that customers continue to appreciate Bank's expertise, personalized service, high ethical standards and sustainability work

Covered Bonds

- The Bank of Åland has been active in the covered bond market since 2012 and aims to be in the euro covered bond market on a regular basis
- One Cover Pool from April 22, 2024 onwards. All new issuances are secured by the CBA Cover Asset Pool, which consists of 100 % Finnish and the Åland Island's residential mortgages. The MCBA Cover Asset Pool was closed on April 22, 2024, after the last covered bond in the Pool, a retained covered bond, was transferred to the CBA Cover Asset Pool
- Clear concentration to the growth centres and the wealthiest parts of Finland
- Aaa rating from Moody's on CBA Covered Bond Program

Financial Scorecard

March 31, 2024

CET1

13.5 %

Capital

Very strong capital position

• IRB approach used in Finland, standardised approach used in Sweden

• On March 26, 2024, the AGM approved the distribution of a dividend Capital Ratio of EUR 2.65 per share for the financial year 2023, consisting of a regular dividend of EUR 2.40 plus an extra dividend of EUR 0.25

• Capital requirements applicable are CET1 capital ratio 8.4 %, Tier 1 capital ratio 10.1 % and Total capital ratio 12.4 %

• Bank of Åland has an ample capital surplus: CET1 capital ratio +5.1 pp, Tier 1 capital ratio +5.1 pp and Total capital ratio +4.5 pp

Liquidity and Funding

- Loan/deposit ratio of 111 %
- Liquidity reserve at 19 % of total assets
- LCR at 180 %
- NSFR at 114 %

Profitability

- A3 rating with stable outlook from Moody's
- Aaa rating from Moody's on Covered Bonds

Aaa Rating on Covered Bonds from Moody's

Risk Management

- Long history of low loan loss levels. Loan loss level of 0.05 % in Q1 2024 (0.03 % in Q1 2023)
- No trading positions or complex financial instruments
- Loan Loss : Strict limits on exposures to financial institutions. Bulk of the exposure is to highly rated Nordic entities

Net operating profit EUR 16.9 M in Q1 2024 (EUR 8.2 M in Q1

- ROE 18.3 % in Q1 2024 (8.9 % in Q1 2023)
- Unchanged Future Outlook: The Bank of Åland expects its net operating profit in 2024 to be about the same as in 2023

Return on Equity 18.3 %

Level

0.05 %



A3 Long-Term Deposit Ratings by Moody's

Category	Moody's Rating
Outlook	Stable
Counterparty Risk Rating	A2/P-1
Bank Deposits	A3/P-2
Baseline Credit Assessment	baa2
Adjusted Baseline Credit Assessment	baa2
Counterparty Risk Assessment	A2(cr)/P-1(cr)

Credit Strengths

- Long and solid track record
- Diversified earnings from banking, investment and wealth management services
- Improving profitability
- Low reliance on market funding

On March 15, 2024, Moody's Ratings assigned first time long- and short-term deposit ratings to Bank of Åland

- "The A3 long-term deposit ratings reflect Bank of Åland's strong private banking franchise in Finland and Sweden, reflected in the baa2 BCA, and two notches of uplift due to the large volumes of junior depositors sharing losses in the case of a failure"
- "Bank of Åland's capitalisation is strong with a tangible common equity to risk weighted assets of 16.2% at end of December 2023, up from 13.9% at the end of 2022, largely due to the transfer of SEK 5.8 billion of Swedish mortgages to Borgo in September 2023"
- "Bank of Åland has diversified revenue streams due to its strategic diversification, both geographically and across product lines, with higher interest rates supporting strong profitability"
- "The stable outlook on the long-term deposit ratings reflects Moody's view that during the
 coming 12 to 18 months, Bank of Åland's fundamentals will remain strong, with limited
 deterioration in asset quality, a slight strengthening in capitalisation as Swedish mortgages are
 transferred to Borgo, and a stable profitability while funding structure and liquidity improve
 moderately"







Three Markets – Two Strategies

The Aland Islands

- 2 offices, market share > 50 %
- Full product range offered
- The Bank for everyone

Finland

- 6 offices in affluent parts of Finland, market share > 1
- Full product range offered but "bread and butter" services only as a complement to Private Banking and Premium Banking service offerings
- Targeted segment: High Net Worth/ Affluent Individuals and their companies

Sweden

- 3 offices in Sweden's largest cities, market share < 1 %
- Full product range offered but "bread and butter" services only as a complement to Private Banking and Premium Banking service offerings
- Targeted segment: High Net Worth/ Affluent Individuals and their companies

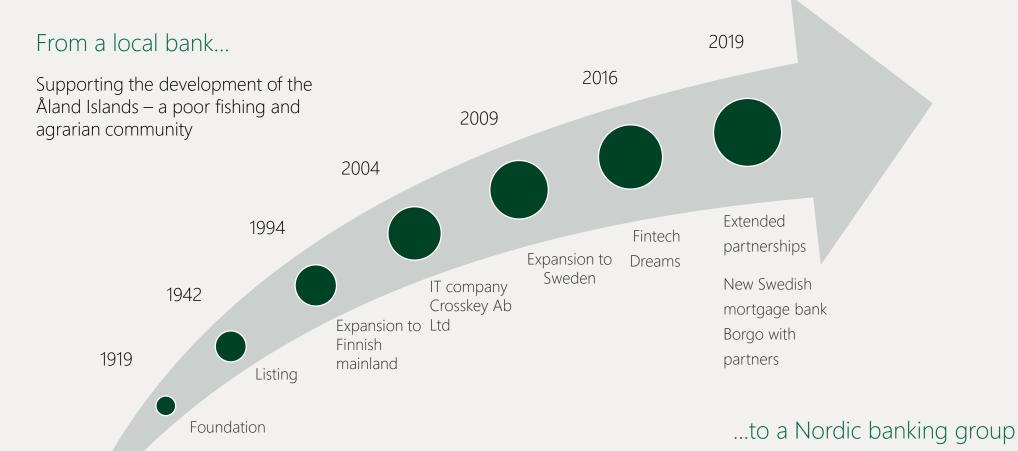


Gothenburg

Malmö



Bank of Åland History of Strategic Decisions



With a wide product range and personal service targeting High Net Worth Individuals

Åland Index – Global Market Leader in Spend Based Calculations

Doconomy

Doconomy is a market-leading provider of innovative solutions that enable banks to accelerate the green transition.





Other Strategic Fintech Partners

BORGO IN BRIEF

STRONG DISTRIBUTION NETWORKS JOINING FORCES

Distribution with track-record



SBAB historical mortgage provider and discontinued given capital constraints at the state-owned bank



Short term both Skandia and Bluestep Bank act as mortgage providers, but not perceived as sustainable long term

ÀLANDSBANKEN

Has been offering own mortgages in the Swedish market since 2009, expected to benefit from the ability scale up in the partnership, funding wise and operationally

Sparbanken Syd

Full-service bank, established in 1827, with existing distribution through SBAB and own balance sheet

Proven historical distribution capacity

Fully operational company

Seasoned management team and organisation

With a vision to transform the mortgage market by creating a new financial institution, combining modern technology with responsible lending principles - managing cost of funding, efficient capital structure, credit and liquidity risk

Financially strong partners, investors and experienced board of directors

Supporting the company financially and through industrial experience with a long-term perspective

Pure-play mortgage company with distribution, access to capital market funding and organisation in place

Scalable platform

Modern platform with high degree of automation

Allowing Borgo to build economies of scale and distributors to focus on sales, customer relationships and service

Partnerships with distributors and service providers

Proven IT-systems, payment services, credit administration processes and treasury support - at variable cost based on mortgage volume

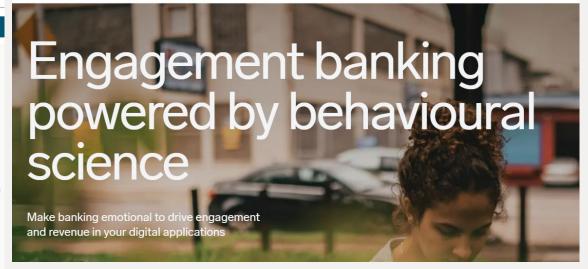
Legacy-free and scalable platform with benefits from outsourced back- and front-end



Products

Solutions

Expertise



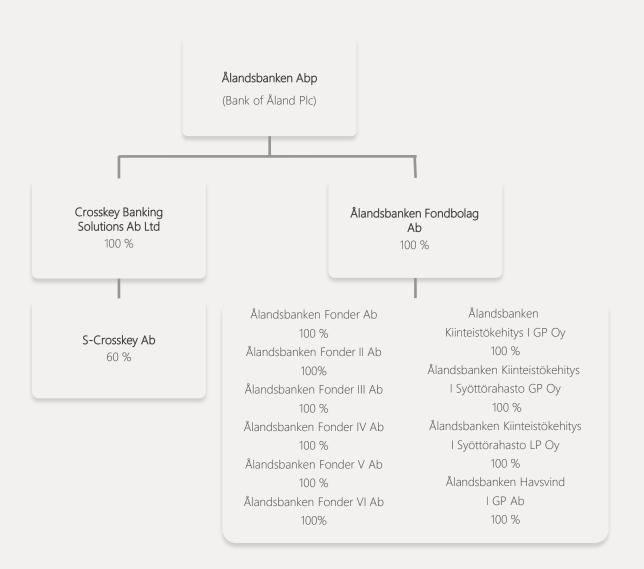
Borgo



Bank of Åland Group Legal and Ownership Structures

10 Largest Shareholders as of March 28, 2024	Share of capital	Share of votes
Wiklöf Anders with companies	21.68 %	29.77 %
The Family Kamprad Foundation	6.01 %	0.68 %
Alandia Försäkring Abp	5.26 %	10.95 %
Fennogens Investments S.A. (Family Ehrnrooth)	5.10 %	9.03 %
Pensionsförsäkringsaktiebolaget Veritas	2.54 %	1.98 %
Chilla Capital	1.81 %	4.01 %
Lundqvist Ben Hugo	1.78 %	3.96 %
Oy Etra Invest Oy	1.47 %	0.16 %
Svenska Litteratursällskapet i Finland r.f.	1.36 %	3.02 %
Nordea Henkivakuutus Suomi Oy	1.15 %	0.13 %

Approximately 14,100 shareholders in total, half of them from the Åland Islands





Bank of Åland's Sustainability Journey

1919

ÀLANDSBANKEN

The Bank established on strong values as a responsible actor

1997

The Bank unveils the world's first Environmental Account 2016



The Baltic Sea Card, Baltic Sea Account and the Åland Index are launched. Every year, the Bank donates an amount equivalent to up to 0.2 per cent of deposits in Baltic Sea Accounts for environmental work

2019



The Bank of Åland signs the UN Principles for Responsible Banking and the Principles for Responsible Investment 2020



The Bank of Åland launches the Nordic Region's first investment fund specializing exclusively in wind power 2021



The Bank of Åland joins the UN Net-Zero Banking Alliance as a founding signatory

The Bank of Aland

establishes its first

according to the Paris

to become climate-

Agreement and decides

neutral in keeping with

Finland's climate policy

climate targets

decision

The Bank of Åland launches the Baltic Sea Project



2015

The Bank of Åland conducts materiality analysis based on UN SDGs



2017

Åland Index Solutions joint venture started with Doconomy



2018

Ålandsbanken Green Bond ESG fund is the first Finnish bond fund to be granted the Nordic Swan Ecolabel



2019

Ålandsbanken Global Equity fund was granted the Nordic Swan Ecolabel for its sustainable investment strategy



2021

The Bank of Åland has started the process of setting its own science-based target



DRIVING AMBITIOUS CORPORATE CLIMATE

2022



Sustainability Strategy Our Four Areas of Sustainability



Responsible Investments

Our ambition is to obtain a basic knowledge of the operations of the companies we invest in and, above all, to thoroughly examine the sustainability of these business operations



Responsible Lending

Our main task shall be to finance housing for private individuals and to support our customers' savings and investment activities



Social Responsibility

We work actively with social sustainability, which is about inclusion, equal worth, sound values and a deep involvement in the community as a company



Environmental Responsibility

Our ambition is to raise awareness of our carbon dioxide emissions and to continuously reduce them

Climate Targets

In 2021 we established the Group's climate targets, which support the Paris Agreement



Reducing CO₂e-emissions

Reducing CO₂e emissions by 50 per cent no later than 2030, compared to 2021



Climate-neutral by 2035

The Bank of Åland shall be a climate-neutral organisation no later than 2035



Net-zero emissions by 2050

The Bank of Åland shall achieve net-zero emissions by 2050



Our Global Commitments

- UNPRI (The UN Principles for Responsible Investment) 2010
- UNEP FI (The UN Principles for Responsible Banking) 2019
- NZBA
 (Net Zero Banking Alliance) 2021
 (Founding signatory, 1 out of 42 banks, UN initiative)
- Climate Action 100+ 2018

Signatory of:





NZBA

(Net Zero Banking Alliance) 2021.





Our Focus on the 17 UN Global Sustainable Development Goals

In 2022 we focused on 7 of the UN's 17 Global Sustainable Development Goals:

- Goal 6: Clean water and sanitation
- Goal 7: Affordable and clean energy
- Goal 8: Decent work and economic growth
- Goal 12: Responsible consumption and production
- Goal 13: Climate action
- Goal 14: Life below water
- Goal 15: Life on land





















To date we have supported environmental work with 4 400 000 €

ÖSTERSJÖPROJEKTET BALTICSEAPROJECT ITÄMERIPROJEKTI

Some of the funding recipients through the Baltic Sea Project:






















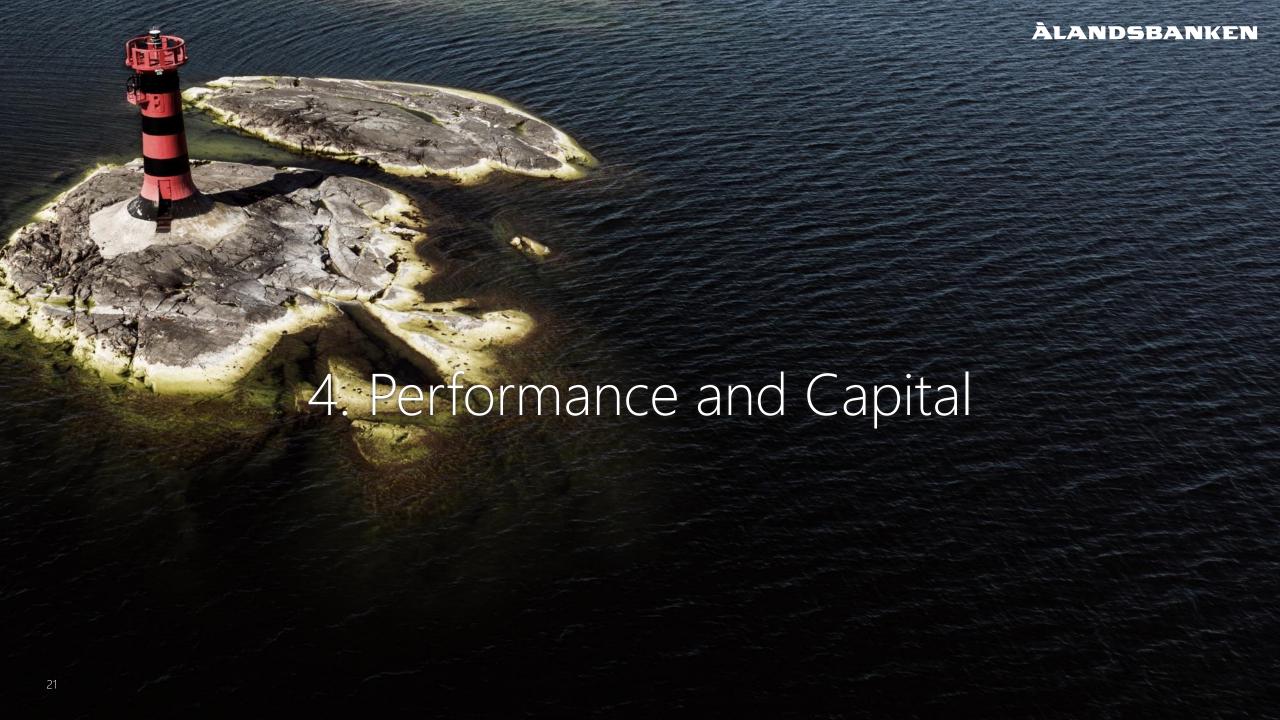




Bank of Åland Green Finance Framework

- The Bank of Åland Green Finance Framework was published in September 2021
- The Framework is based on the Green Bond Principles (GBP), published by ICMA
- Cicero Shades of Green has provided the Bank of Åland with a Second Opinion. The Bank's Green Finance Framework received a medium green shading
- Eligible green project types are renewable energy and green buildings
- An impact report is published annually. Total annual emissions avoided amounted to 5,921 tonnes CO₂e in 2023. The weighted impact of tonnes CO₂e per EUR M was 438
- The Bank of Åland has one outstanding green bond in the form of a Green SEK Tier 2 instrument amounting to SEK 150 M







Long-Term Financial Targets

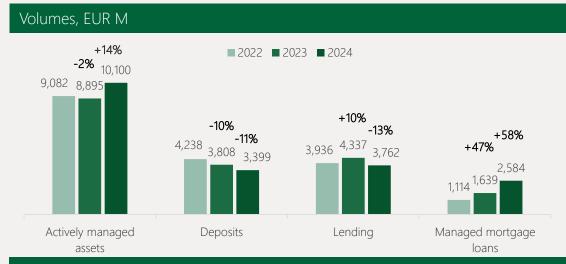
The current long-term targets were updated by the Board of Directors in September 2021 to better reflect the strategy and business model as well as the experienced growth. The previous targets had been in effect since 2013

Profitability Return on equity after taxes (ROE) shall exceed 15 per cent over time The Common Equity Tier 1 capital ratio shall exceed the FIN-FSA's Capitalization minimum requirement by 1.75-3.0 percentage points The payout ratio shall be 60 per cent of shareholders' interest in profit or Payout ratio higher, provided that capital adequacy does not fall below the target

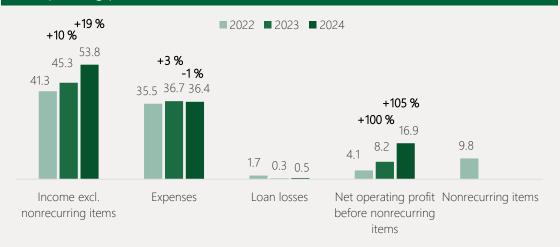


Q1 2024 in Summary

- We started the year strongly and more than doubled our net operating profit to EUR 16.9 million. In addition, for the first time we surpassed EUR 10 billion in actively managed customer investments
- There are still major geopolitical concerns in the world, and unfortunately, they
 have increased. Financial markets expect both the European Central Bank and
 Sweden's Riksbank to begin cutting their key interest rates during 2024
- The AGM elected Malin Lombardi as a new member of the Board of Directors. It reelected Anders Å Karlsson, Nils Lampi, Mirel Leino-Haltia, Christoffer Taxell, Ulrika Valassi and Anders Wiklöf as Board members
- In January, the Bank of Åland issued a new covered bond totalling EUR 300 M with a 3½ year maturity. In March, a covered bond totalling EUR 300 M fell due for payment
- Two transfers of Swedish home mortgage portfolio to Borgo have been completed in 2022 and 2023. In 2024, a final transfer of a smaller mortgage portfolio is planned to take place
- For the first time, the Moody's Ratings agency assigned on March 15, 2024 credit ratings to the Bank of Åland. The ratings were A3/P-2 for long- and short-term deposits. A stable outlook was assigned to the long-term deposit rating
- On April 26, 2024, Moody's assigned Aaa rating to Bank of Åland Plc's CBA Covered Bond Program and all the currently outstanding Covered Bonds under the Program



Net operating profit, EUR M





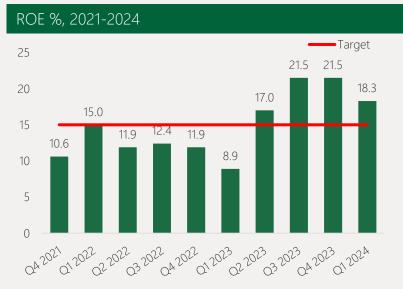
Q1 2024 Results

Results

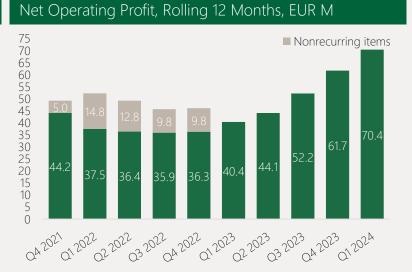
- Net operating profit EUR 16.9 M in Q1 2024 (EUR 8.2 M in Q1 2023), +105
- ROE 18.3 % in Q1 2024 (8.9 % in Q1 2023)
- Earnings per share, 0.89 (0.41 in Q1 2023), +117 %

Unchanged Future Outlook

- The Bank of Åland expects its net operating profit in 2024 to be about the same as in 2023
 - Dependent on the performance of the fixed income and stock markets
 - Some uncertainty about the Bank's current forecast due to concerns about economic development in a number of important markets



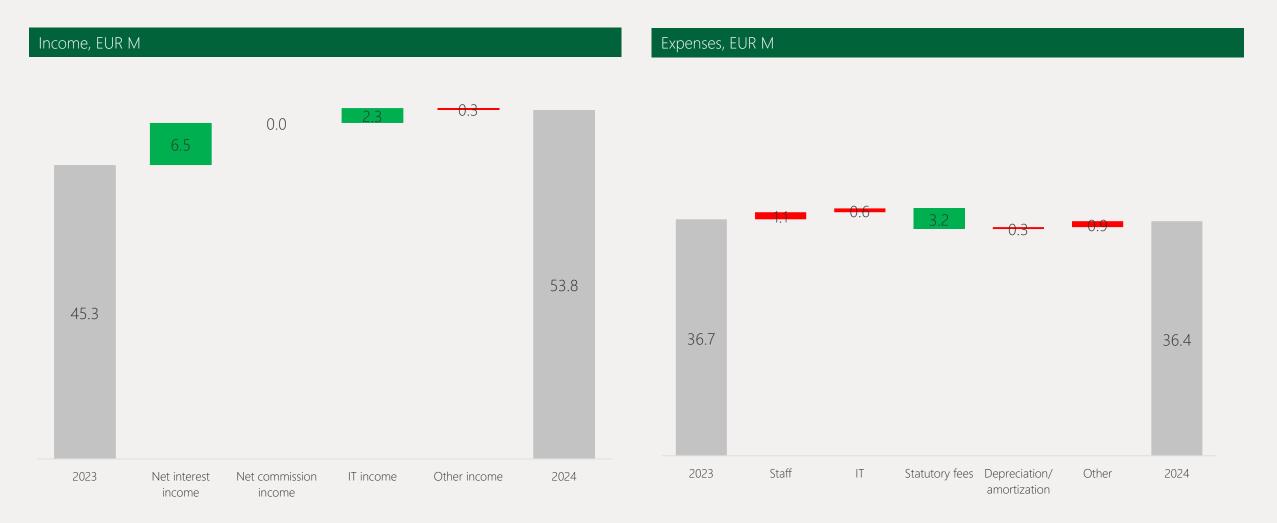




Statutory fees: EUR 2.8 M (Q1 2021), EUR -0.1 M (Q2 2021), EUR 3.6 M (Q1 2022) and EUR -0.1 M (Q2 2022), EUR 3.2 M (Q1 2023)



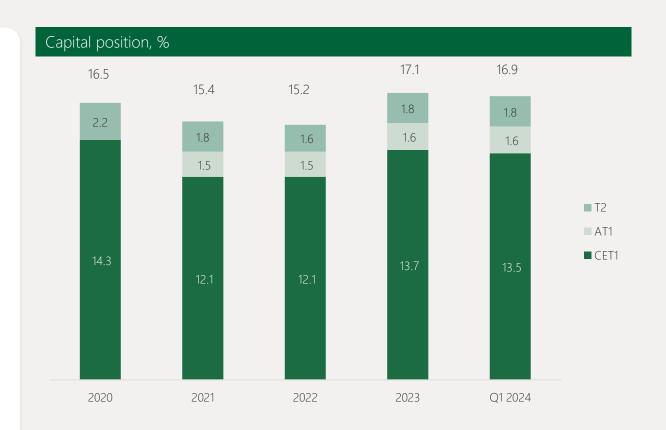
Income and Expenses Q1 2023-2024





Committed to Maintaining a Strong Capital Ratio

- The Bank of Åland is committed to a strong capital ratio. The Common Equity Tier 1 capital ratio shall exceed the FIN-FSA's minimum requirement by 1.75-3.0 percentage points
- The Bank will continue to build up its capital base, improve and diversify earnings, and uphold a sound approach to risk
- Various buffer requirements apply; The capital conservation buffer requirement,
 2.5 per cent of common equity Tier 1 capital, applies in all European Union countries. The countercyclical capital buffer requirement may vary between 0-2.5 per cent. For Finnish exposures, the requirement remains 0.0 per cent. For Swedish exposures, the amount of the countercyclical buffer is 2.0 per cent. In Finland, a systemic risk buffer of 1.0 per cent applies to the Bank of Åland as of April 1, 2024
- As of March 31, 2024 the Bank of Åland is subject to an indicative additional capital requirement (Pillar 2 guidance, P2G) of 0.75 per cent. This indicative additional capital requirement is not included in minimum levels but is instead included as a subset in the Bank of Åland's capital surplus, where the Bank's long-term financial target is that its common equity Tier 1 capital ratio shall exceed FIN-FSA's minimum requirement by 1.75-3.0 percentage points
- On March 26, 2024, the AGM approved the distribution of a dividend of EUR 2.65 per share for the financial year 2023, consisting of a regular dividend of EUR 2.40 plus an extra dividend of EUR 0.25
- CET1 capital ratio for a small bank like the Bank of Åland is not comparable to larger banks with IRB methods

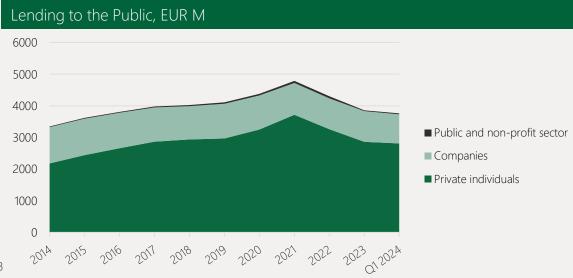


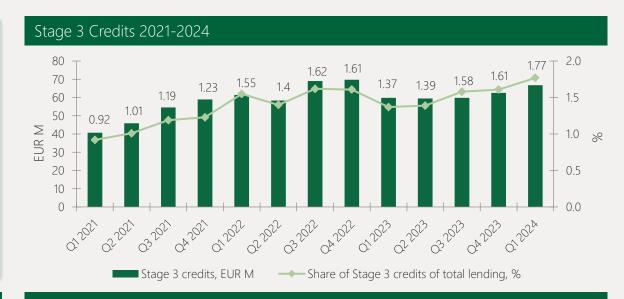


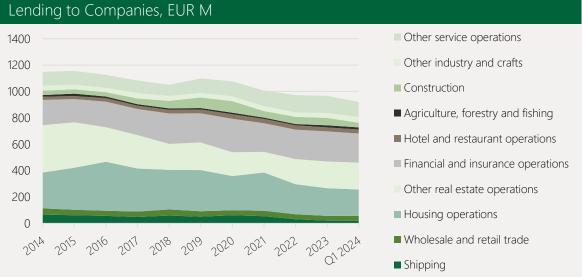


Lending Strategy Focused on Balanced Credit Growth

- The Bank of Åland is a relationship bank with the primary focus on customers with investment needs in the Private Banking and Premium Banking segments
 - ➤ Selective lending to high quality, affluent clients, where asset quality is prioritised over lending volume growth and higher returns
- The Bank of Åland is not granting credits as a standalone product to mass market clients or corporate clients
- Balanced growth in lending versus deposits in every business area
- Residential mortgages or property as collateral in at least half of the lending
- Many small loans are preferred to a few large
- Loan loss level of 0.05 % in Q1 2024 (0.03 % in Q1 2023)









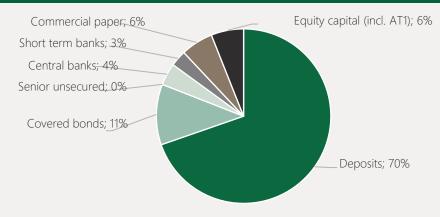


Group Funding and Liquidity Management

- Demand deposits and time deposits from core private customers and their companies are the main funding sources
- Covered Bonds, the main long-term wholesale funding source today, were introduced in early 2012 in order to diversify the funding mix and to form a reliable and cost-efficient funding channel
- Loans from central banks have grown from 2 % → 4 % since the start of the pandemic
- A balanced funding mix is maintained with a diversity of funding sources
- Well-diversified maturity profile with limited exposure to short-term wholesale funding

Maturing Long-Term Funding* March 31, 2024, EUR M 350 250 200 150 100 50 0 2024 2025 2026 2027

Group Funding Profile March 31, 2024



Themes 2024

- After the first transfer of SEK Covered Bonds and SEK mortgages to Borgo in 2022 and the second transfer of SEK mortgages to Borgo in 2023, the share of customer deposits is high, over two thirds of the funding profile
- Demand conditions and the market situation favour issuance in Covered Bonds
- The balanced funding mix is maintained
- Effective on January 1, 2022, the Finnish FSA has given the Bank of Åland a formal MREL requirement under European Union regulations. The requirement consists of a minimum of 9 % total capital requirement and a minimum of 3 % leverage ratio. The MREL requirements have no material effect on the funding of the Bank

^{*} Excluding retained covered bonds



Liquidity Reserve

- Very high quality in liquidity reserves
 - The most liquid and tradable assets
 - LCR and NSFR targets reached
- Coordinated cash pools between Finland and Sweden
- Conservative approach to market risk within liquidity reserves
 - Assets with short duration
 - Well diversified counterparty risk profile

Key metrics

Liquidity reserve

19 % of total assets

Liquidity portfolio

EUR 991 M

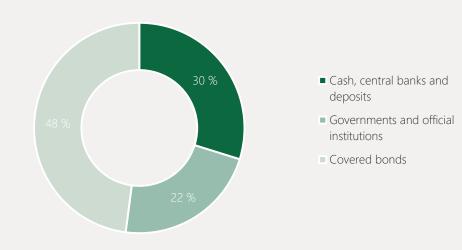
LCR

180 %

NSFR

114 %

Composition of the Liquidity Reserve March 31, 2024





7. Appendix



Contact Details

Peter Wiklöf, CEO

- peter.wiklof@alandsbanken.fi
- **&** +358 40 512 7505

Jan-Gunnar Eurell, CFO

- □ jan-gunnar.eurell@alandsbanken.se
- **%** +46 70 589 1209

Maria Rissanen, Head of Group Treasury

- <u>maria.rissanen@alandsbanken.fi</u>
- **&** +358 50 538 8898



Key Figures

	Q1 2024	Q1 2023	2023	2022	2021	2020	2019
ROE, %	18.3	8.9	17.2	12.8	14.0	11.6	10.7
Expense/ income ratio, %	68	81	68	72	69	70	73
Loan loss level, %	0.05	0.03	0.05	0.14	0.12	0.11	0.08
CET1 capital ratio, %	13.5	12.4	13.7	12.1	12.1	14.3	13.4
Total capital ratio, %	16.9	16.5	17.1	15.2	15.4	16.5	15.8
Earnings per share, EUR	0.89	0.41	3.18	2.37	2.55	2.02	1.69
Equity capital per share, EUR	17.78	17.22	19.98	18.85	19.39	18.76	16.61
Lending to the public, EUR M	3,762	4,337	3,859	4,303	4,788	4,378	4,110
Deposits from public, EUR M	3,399	3,808	3,595	4,182	4,070	3,605	3,368
Equity capital, EUR M	302	293	335	317	332	292	258
Risk exposure amount, EUR M	1,761	1,901	1,774	1,938	1,976	1,671	1,583
FTE	927	871	906	854	815	751	700



Income Statement

EUR M	Q1 2024	Q1 2023	2023	2022	2021	2020	2019
Net interest income	26.3	19.8	99.7	68.2	62.2	58.9	53.9
Net commission income	18.3	18.3	77.0	78.4	79.0	66.3	58.0
IT income	8.4	6.1	28.6	23.5	24.4	21.9	17.5
Other income	0.8	1.1	-3.0	14.0	10.4	3.0	4.5
Total income	53.8	45.3	202.3	184.1	176.0	150.1	133.9
Staff costs	-21.6	-20.5	-81.3	-75.5	-71.1	-62.9	-57.0
Other expenses	-14.8	-16.2	-57.0	-56.3	-50.8	-42.6	-40.5
Total expenses	-36.4	-36.7	-138.4	-131.8	-121.9	-105.6	-97.5
Profit before impairment losses	17.4	8.5	63.9	52.3	54.1	44.6	36.4
Net impairment loss on financial assets	-0.5	-0.3	-2.2	-6.2	-4.9	-4.9	-3.2
Net operating profit	16.9	8.2	61.7	46.1	49.2	39.7	33.2
Income taxes	-3.3	-2.0	-13.1	-9.3	-9.3	-8.2	-6.9
Net profit for the period	13.6	6.2	48.7	36.8	39.9	31.5	26.3
Non-controlling interests	0.0	0.0	0.0	0.0	0.0	0.0	0.0
Shareholders in Bank of Åland Plc	13.6	6.2	48.7	36.8	39.8	31.5	26.3



Balance Sheet

Bank of Åland Group	March 31, 2024	December 31, 2023	3	March 31, 2024	December 31, 2023
Assets			Liabilities		
Cash and balances with central banks	273	351	Liabilities to credit institutions and central banks	345	401
Debt securities	815		Deposits from the public	3,399	3,595
Lending to credit institutions	33		Debt securities issued	841	817
Lending to the public	3,762		Derivative instruments	7	15
Shares and participations	38	40	Current tax liabilities	2	3
Participations in associated companies	7	7	Deferred tax liabilities	35	35
Derivative instruments	16	27	Other liabilities	98	59
Intangible assets	21	21	Provisions	2	2
Tangible assets	42	37	Accrued expenses and prepaid income	51	47
Investment properties	0	0	Subordinated liabilities	30	32
Current tax assets	3	2	Total liabilities	4,809	5,006
Deferred tax assets	5	5			
Other assets	37	82	Equity capital and non-controlling interests		
Accrued income and prepayments	58	53	Share capital	42	42
Total assets	5,111	5,342	Share premium account	33	33
			Reserve fund	25	25
			Fair value reserve	-17	-10
			Unrestricted equity capital fund	31	30
			Retained earnings	158	185
			Shareholders' portion of equity capital	273	306
			Non-controlling interests' portion of equity		
			capital	0	0
			Additional Tier 1 capital holders	29	29
			Total equity capital	302	335
			Total liabilities and equity capital	5,111	5,342



Outstanding Long-Term Funding* March 31, 2024

CBA Cover Asset Pool							
ISIN	Nominal Amt	Settlement date	Maturity date	Coupon	Currency	EUR eq amt	Time to maturity
FI4000549548	250 000 000	16.03.2023	16.03.2026	3.875	EUR	250 000 000	1.96
FI4000566351	300 000 000	22.01.2024	22.07.2027	3.000	EUR	300 000 000	3.31
						550 000 000	2.70

^{*} Excluding retained covered bonds



Sustainability Information

Group, own emissions	Q1 2024	Q4 2023	%	Q1 2023	%
Greenhouse gases, tonnes of CO₂e					
Emissions from owned and controlled resources	2.2	1.4	56	0.9	
Total Scope 1	2.2	1.4	56	0.9	
Energy-related emissions ¹	24.4	19.3	26	22.2	10
of which from electricity according to market-based method	0.0	0.0		0.0	
Total Scope 2	24.4	19.3	26	22.2	10
Purchased goods and services	2,628.1	1,185.9		760.5	
Capital goods	8.1	11.4	-29	16.0	-50
Fuel and energy-related activities	5.0	4.0	26	4.6	10
Transport and distribution	87.4	84.8	3	66.5	31
Waste generated by own operations	0.7	0.9	-19	0.4	67
Business travel	174.0	196.7	-12	172.7	1
Leased assets	29.7	38.2	-22	67.5	-56
Total scope 3 upstream	2,933.0	1,521.9	93	1,088.2	
Total greenhouse gases, own emissions ²	2,959.5	1,542.7	92	1,111.3	
Climate financing ³					
Net greenhouse gases, own emissions					
¹ Emissions from electricity according to location-based method	22.4	22.2	,	20.5	
subtracted from Nordic Residual Mix, tonnes of CO₂e	33.4	32.0	4	29.2	14



Sustainability Information

Group, scope 3, downstream	March 31, 2024	December 31, 2023	%	March 31, 2023	%
Current situation on annual basis (CO₂e), tonnes					
Loan portfolio Scope 1 and 2	227,290	258,301	-12	257,398	-12
of which scope 1-2	227,290	258,301	-12	<i>257,398</i>	-12
Investments Scope 1, 2 and 3	2,087,813	2,000,674	4	1,975,653	6
of which scope 1	104,466	93,057	12	105,826	-1
of which scope 2	32,894	31,864	3	29,089	13
of which scope 3	1,950,453	1,875,753	4	1,840,739	6
Treasury Scope 1, 2 and 3	23,893	13,794	73	13,554	76
of which scope 1	1,218	1,153	6	1,140	7
of which scope 2	349	280	25	242	44
of which scope 3	22,326	12,361	81	12,172	83
Total, Scope 3, downstream	2,338,996	2,272,768	3	2,246,605	4



Disclaimer

The presentation was prepared by Bank of Åland Plc for use in investor relations. This presentation is not intended for retail customers

This presentation has been prepared on the basis of publicly available information which the Bank of Åland considers to be reliable

This presentation may contain forward-looking statements, which are subject to risks, uncertainties, and assumptions. This presentation is being presented solely for your information and is subject to change without notice. No representation or warranty, expressed or implied, is made and no reliance should be placed on the accuracy, actuality, fairness, or completeness of the information presented

This presentation does not constitute an offer or invitation to purchase or subscribe for any shares or debt instruments of the Company, and no part of this presentation shall form the basis of or be relied upon in connection with any contract or commitment

The contents of this presentation may not be reproduced, redistributed or passed on, directly or indirectly, to any other person or published, in whole or in part, for any purpose